FDF Prices Dashboard

Data up to April 2023



Category		Value	Monthly change, %	Yearly change, %
UK fo	od and n	on-alcoholic drink in	flation (CPIH)	
<u>UK food</u>	Index	132.0	▲ 1.5%	▲ 19.5%
UK non-alcoholic drink	Index	132.5	▲ 1.7%	▲ 16.0%
	UK	producer prices (PF	PI)	
Input prices: domestic food	Index	146.4	▼ - 0.1%	▲ 9.4%
Input prices: imported food	Index	171.6	▲ 0.5%	▲ 23.4%
Output prices: food for domestic market	Index	134.7	▲ 0.7%	▲ 14.0%
	Energy	prices and transpor	rtation	
Crude oil, brent (\$/bbl)	Price	84	▲ 7.1%	▼ - 20.5%
Natural gas (\$/mmbtu)	Price	14	▼ - 2.1%	▼ - 58.0%
UK natural gas (£/thm)	Price	89	▼ - 25.0%	▼ - 45.9%
Shipping container rates	Index	1499.3	▼ - 3.8%	▼ - 83.7%
UK haulage	Index	118.4	▲ 2.7%	▲ 0.8%
<u>Fertiliser</u>	Index	229.2	▼ - 11.4%	▲ 5.5%
		Packaging		
Paper and paperboard	Index	139.5	▼ - 1.5%	▲ 5.1%
Wooden containers	Index	157.4	▼ - 1.3%	▲ 1.0%
<u>Aluminium (\$/mt)</u>	Price	2,343	▲ 2.0%	▼ - 27.8%
	Agı	ricultural raw materia	als	
Sunflower oil (\$/mt)	Price	1,035	▼ - 3.7%	▼ - 54.5%
Rapeseed oil (\$/mt)	Price	1,026	▼ - 2.6%	▼ - 54.7%
Palm oil (\$/mt)	Price	1,005	▲ 3.4%	▼ - 40.3%
Wheat, US HRW (\$/mt)	Price	378	▲ 2.2%	▼ - 23.6%
Maize (\$/mt)	Price	291	▲ 3.1%	▼ - 16.4%
<u>Rice (\$/mt)</u>	Price	501	▲ 5.3%	▲ 16.2%
<u>Soybeans (\$/mt)</u>	Price	615	▼ - 2.1%	▼ - 14.7%
Feed wheat (UK)	Index	205	▼ - 7.1%	▲ 6.8%
<u>Sugar (\$/kg)</u>	Price	0.53	▲ 17.0%	▲ 22.1%
<u>Cheese (£/tonne)</u>	Price	3,550	▼ - 3.3%	▼ - 21.5%
<u>Butter (£/tonne)</u>	Price	3,920	▼ - 3.4%	▼ - 33.4%
<u>Skimmed milk powder (£/tonne)</u>	Price	2,020	▼ - 9.4%	▼ - 41.1%
Eggs (UK)	Index	118.5	— 0.0%	▲ 18.9%
Beef (UK)	Index	141.6	▲ 4.3%	▲ 14.0%
Chicken (UK)	Index	144.9	▲ 2.9%	▲ 25.2%
Pork (UK)	Index	157.9	▲ 2.4%	▲ 50.4%
Potatoes (UK) *	Index	119.7	▲ 3.4%	▲ 24.8%
Fish (UK)	Index	138.1	— 0.0%	▲ 13.0%

* Consumer prices for potatoes are being tracked. Producer prices for potatoes haven't been updated since June 2021.

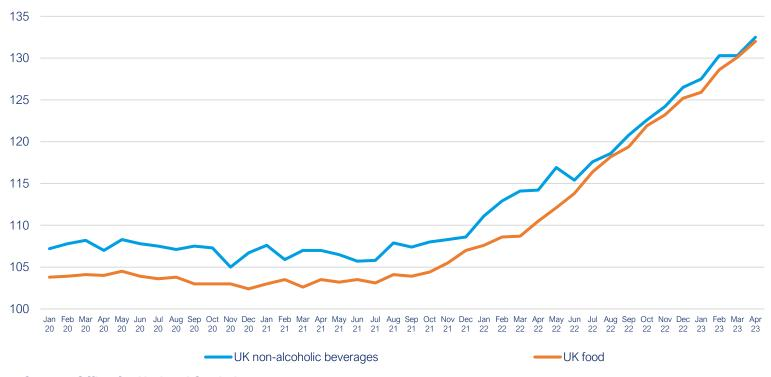
Food and Drink Federation | 6th Floor | 10 Bloomsbury Way | London WC1A 2SL | Tel: +44 (0)20 7836 2460 | | www.fdf.org.uk

Registered office as above. Registered in London with limited liability. Certificate of Incorporation no. 210572. VAT number: 761253541. The Food and Drink Federation seeks to ensure that information and guidance it provides are correct but accepts no liability in respect thereof. Such information and guidance are not substitutes for specific legal or other professional advice.



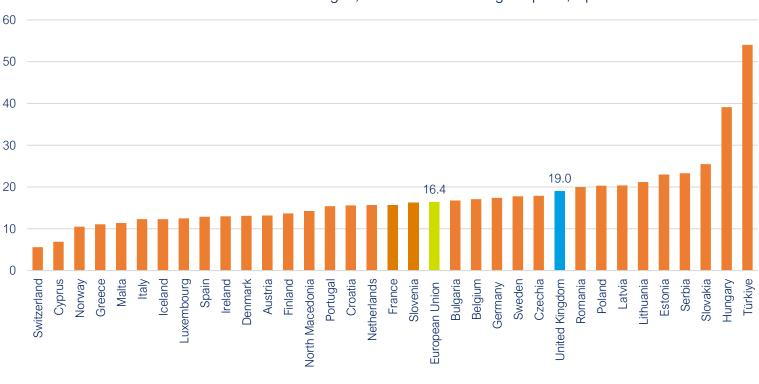
UK food and non-alcoholic drink inflation (CPIH)

UK food and UK non-alcoholic beverages, 2015=100



Source: Office for National Statistics

Food and drink inflation comparison with Europe



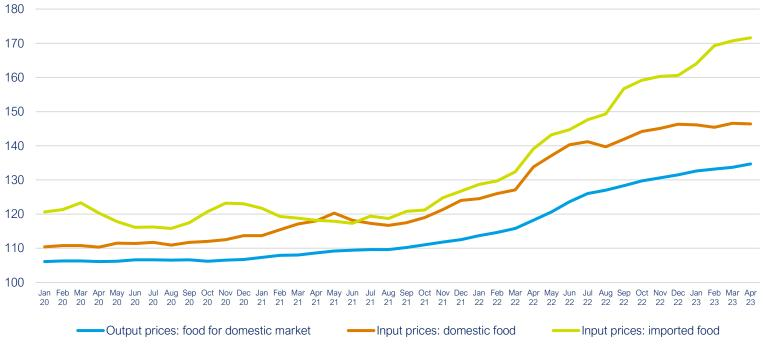
Food and non alcoholic beverages, annual rate of change in price, April 2023

Source: Eurostat



UK producer prices (PPI)

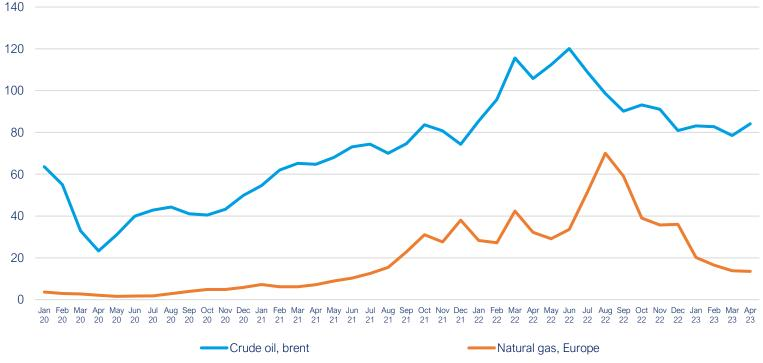
Input prices (domestic food), input prices (imported food), output prices (food for domestic market), 2015 = 100



Source: Office for National Statistics

Energy prices and transportation

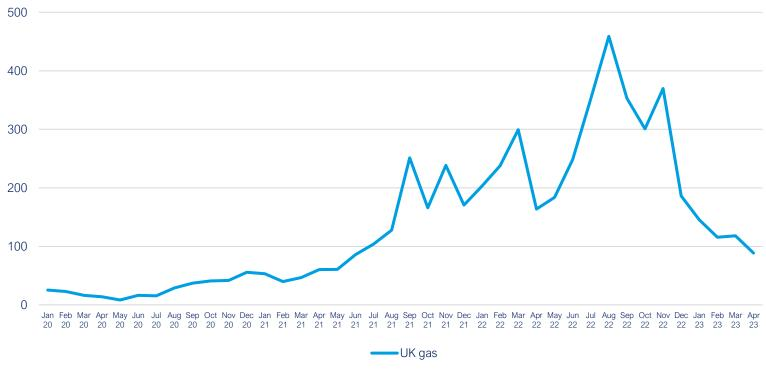
Crude oil (\$/bbl) and natural gas (\$/mmbtu)



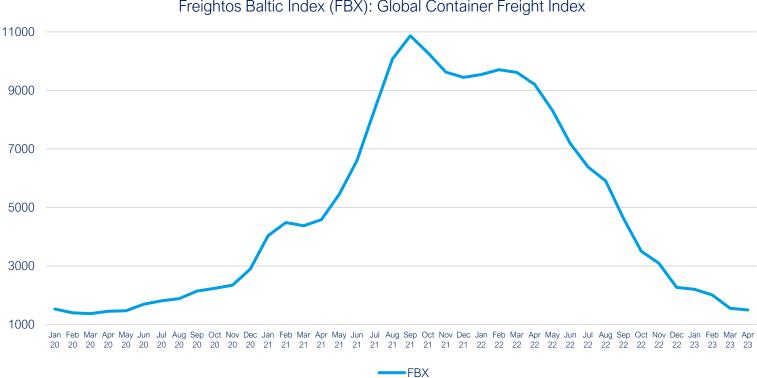
Source: World Bank Commodity Price Data









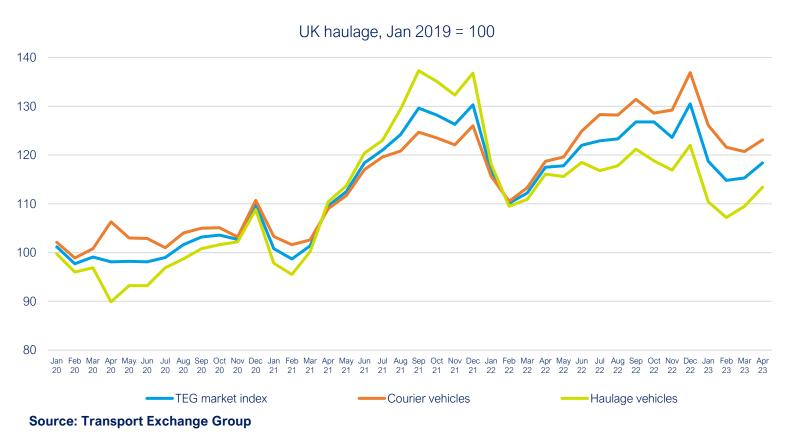


Freightos Baltic Index (FBX): Global Container Freight Index

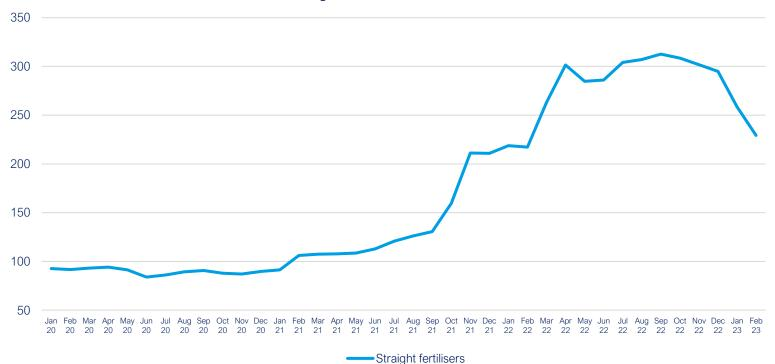
Source: Freightos, Global Container Index

Note: Each monthly index value is an average of the weekly index values of that month





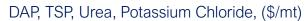
Straight fertilisers, 2015 = 100



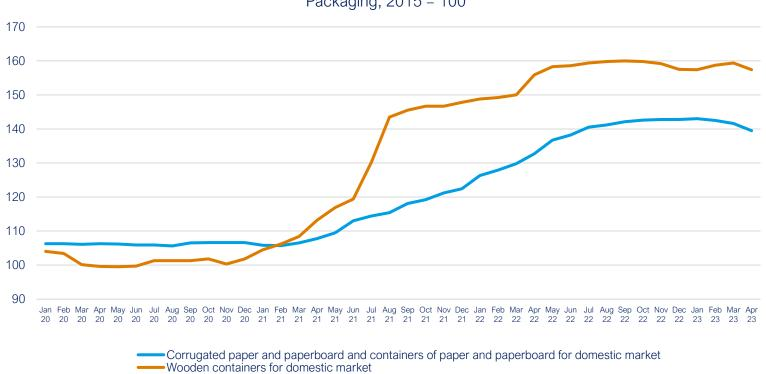
Source: Department for Environment, Food & Rural Affairs

Note: This data is only available to February 2023.



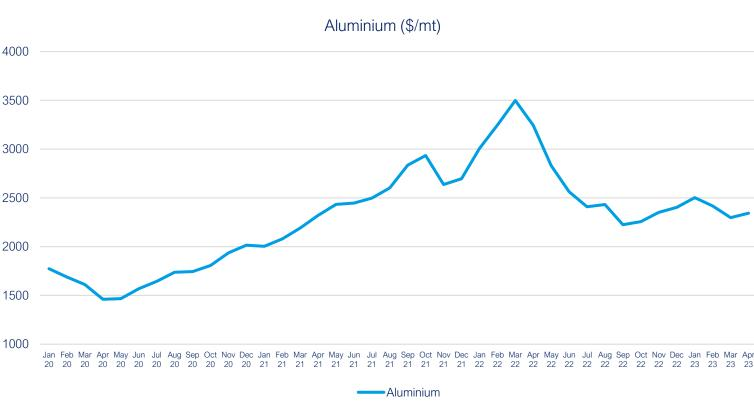






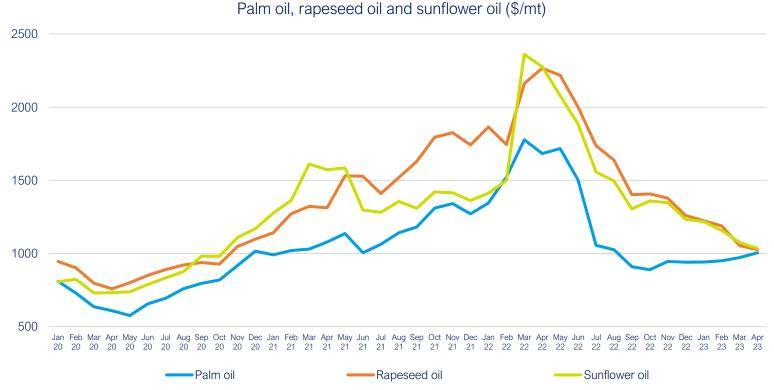
Source: Office for National Statistics





Source: World Bank Commodity Price Data

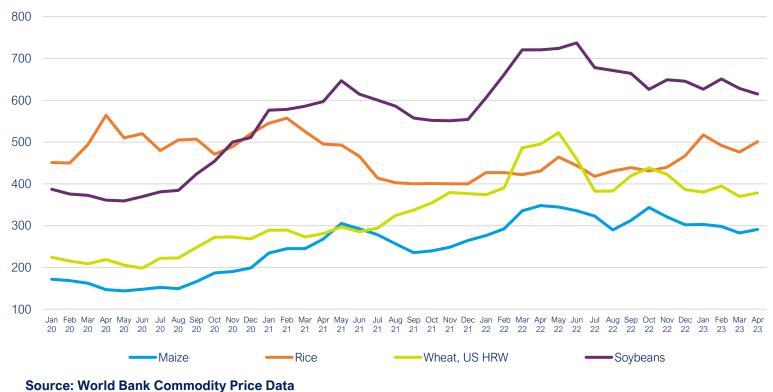
Agricultural raw materials



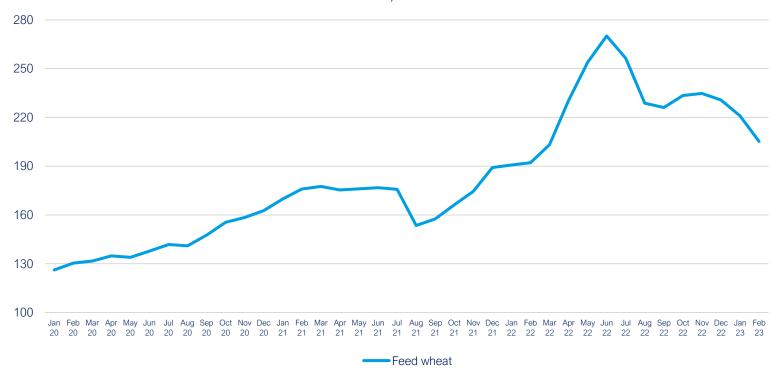
Source: World Bank Commodity Price Data







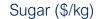
Feed wheat, 2015 = 100

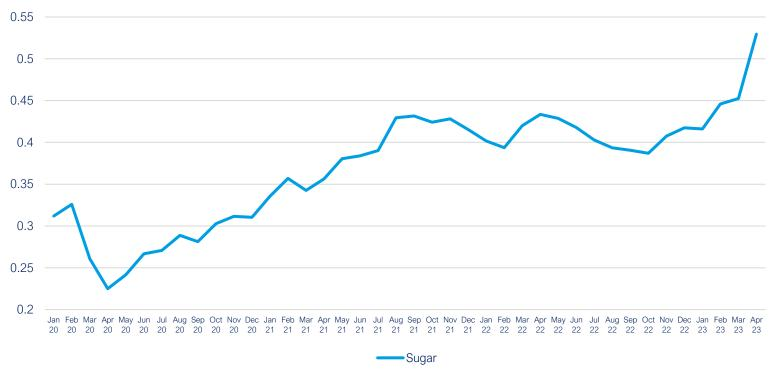


Source: Department for Environment, Food & Rural Affairs

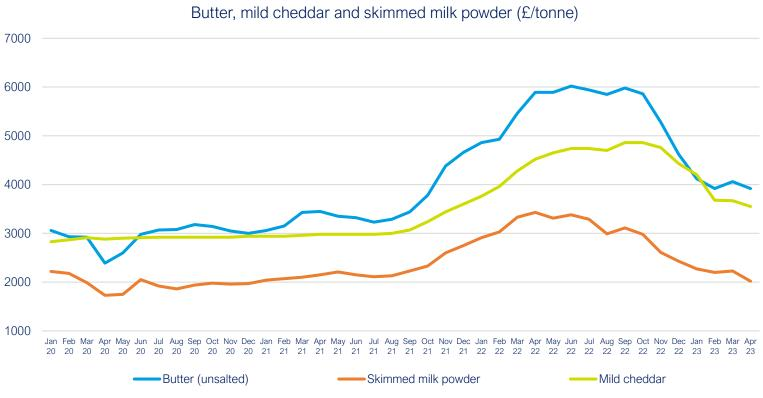
Note: This data is only available to February 2023





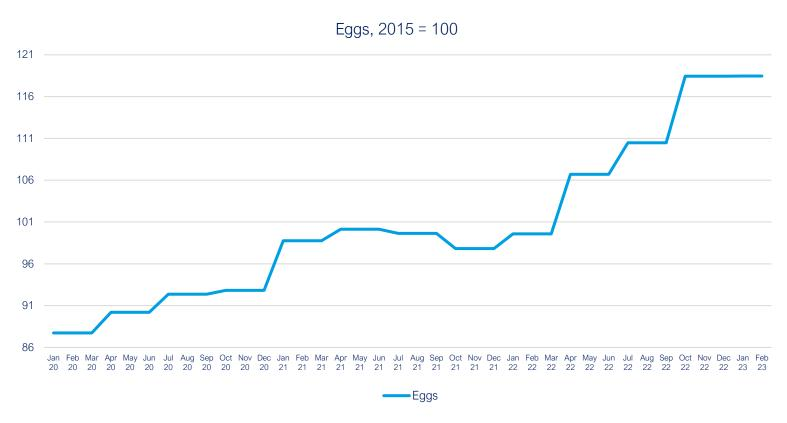


Source: World Bank Commodity Price Data



Source: Agriculture and Horticulture Development Board (AHDB)

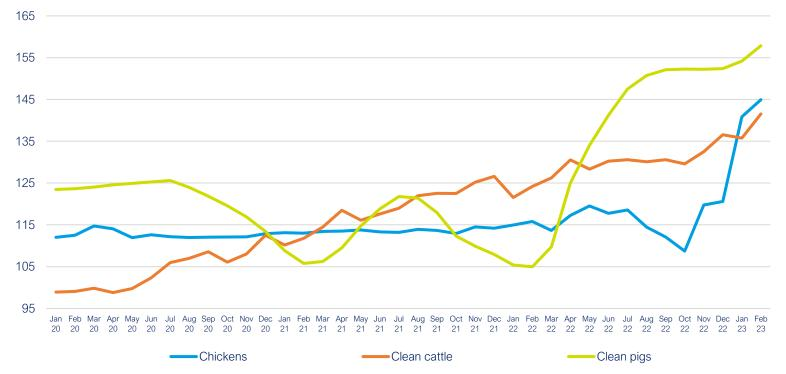




Source: Department for Environment, Food & Rural Affairs

Note: This data is only available to February 2023



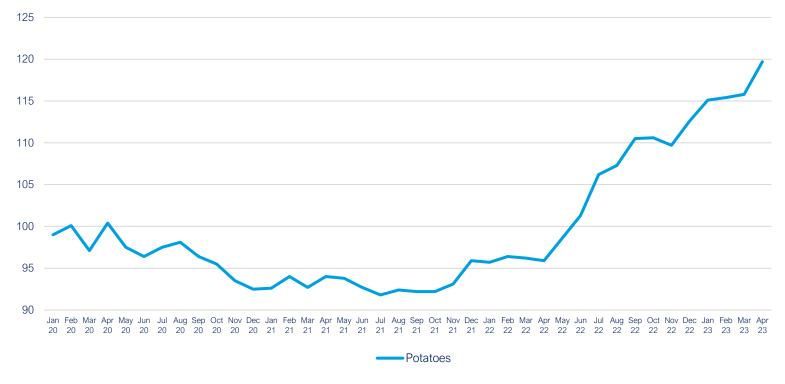


Source: Department for Environment, Food & Rural Affairs

Note: This data is only available to February 2023

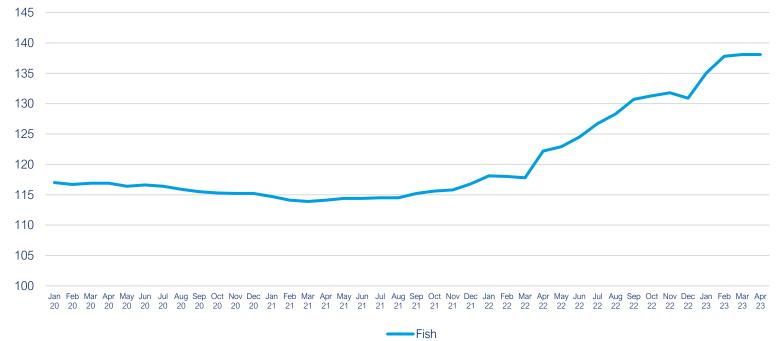






Source: Office for National Statistics





Source: Office for National Statistics

Sources

Agriculture and Horticulture Development Board (AHDB), UK Wholesale Prices Department for Environment, Food & Rural Affairs, Agricultural Price Indices Eurostat, HICP - monthly data (annual rate of change) Freightos, Global Container Freight Index (FBX) Office for National Statistics, Consumer Price Inflation & Producer Price Inflation The World Bank, Commodity Markets, Monthly Prices Trading Economics, Commodity Prices

About the FDF

The FDF is a powerful voice for the UK's vibrant, resilient and diverse food and drink manufacturing industry. For over 100 years, we have successfully contributed to policy making and legislative development, championing our members' views – large and small – on the critical issues of the day.

We bring together business, government and stakeholders to ensure our manufacturers have the right conditions to grow, invest and employ, while continuing to produce high quality, nutritious and affordable food and drink. With more than 1,000 members – from the most recognisable global brands to the most innovative start-ups – we represent the largest manufacturing sector in the country.

Food and Drink Federation 10 Bloomsbury Way London WC1A 2SL

Tel: 020 7836 2460 Email: generalenquiries@fdf.org.uk Web: fdf.org.uk Twitter: @Foodanddrinkfed

